


HEAD, NECK AND SHOULDERS

Today's imaging and target localization possibilities allow you to see how your treatment plan corresponds with the location of the tumor. Based on this, corrections for better sparing of healthy tissue can be made. These innovative techniques can only be efficient if you are sure that your patient does not move during the delivery of the fraction.

The Patient Immobilization Systems from Orfit are an active component in achieving a high quality radiation therapy.

The unique features of our thermoplastic materials, in combination with our Head Supports with cranial stop and our L-profiles that fix the masks in the High Precision Hardware give you the possibility of choosing the most suitable mask for your patient and for the type of treatment that you have planned.

Thanks to a unique combination of advanced materials and innovative production methods, the Orfit system has achieved three critical goals for improving the quality of radiation therapy treatment:



PRECISION/ACCURACY Limit patient movement

Overall Efficast mask stability limits patient displacement to less than 2 mm within the mask and approximately 1 mm when using Hybrid masks.

Low-stretch draping provides greater contouring and rigidity.

L-profile technology secures more of the mask to the base plate.

REPRODUCIBILITY Reduce daily shifts

3D Head Supports with cranial back stop that cradle the patient's head.

Well-defined and indexable thermoplastic masks insure consistent daily positioning.

Openings at the cranial end of the mask provide space for patients with long hair.

PATIENT COMFORT Increase acceptance

Antibacterial non-stick coating with soft surface feel.

Comfortable foam head supports.

Thermoplastic material with engineered limited shrinkage.

Remold a mask when the patient's volume has increased or decreased.

Cool activation temperature of 65°-70°C (149°F - 158°F).

The antibacterial coating helps in reducing the spread of harmful microbes in a hospital environment.

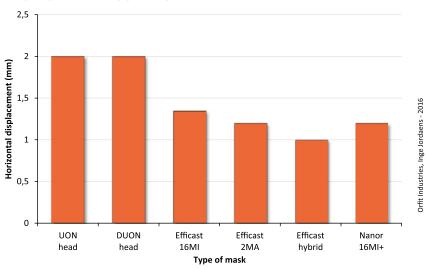
A unique combination of high precision immobilization, ease of molding, safety and patient comfort Our engineering and production capabilities with proprietary thermoplastic formulations result in the best mask materials available. Stretch and shrinkage properties are always the same and assure a reliable mask molding technique, resulting in a perfect fit around the patient's anatomy and a high degree of patient comfort.

Orfit engineers developed a patented method (BE1015081) to measure the relationship between mask contraction and fixation force. The Orfit range of products allows for a perfect balance between patient comfort and restriction of movement.

Both mask contraction and fixation force are a measure for precision, stability and comfort of patient immobilization in radiation therapy.

Dr. Bogdan Bogdanov

STABILITY OF DIFFERTENT IMMOBILIZATION MASKS FROM ORFIT INDUSTRIES



Horizontal displacement of different mask types. Measurements are based on applying a lateral force of 100N on a dummy head that is immobilized with each mask.

Meet specific patient requirements

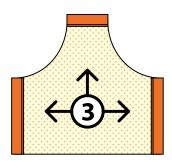
An extensive range of Orfit masks is available to meet specific patient requirements and your immobilization preferences.

- > Chin only
- > Head only
- > Head and neck (with neck flap)
- > Head, neck and shoulders
- > Head, neck and shoulders with cranial flap
- > Hybrid masks of all types for significantly increased precision of the immobilization and for use with large patients
- > Open Face Hybrid mask
- > Pediatric masks All configurations for head, neck and shoulders.

Orfit masks are available with various combinations of prepunched cutouts for ease of use.

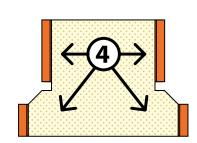
- > Nose only
- > Nose and mouth
- > Nose, eyes and mouth

All Orfit masks have an antibacterial, non-stick coating.



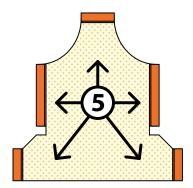
head

3-points



head, neck

4-points



head, neck

5-points (with cranial flap)

A number of clinical studies have proven the effectiveness of Efficast in combination with Raycast High Precision Hardware.

CLINICAL STUDIES

Fuss, M. (2004), Repositioning accuracy of a commercially available thermoplastic mask system, Radiotherapy and Oncology, 71 (3), 339-345

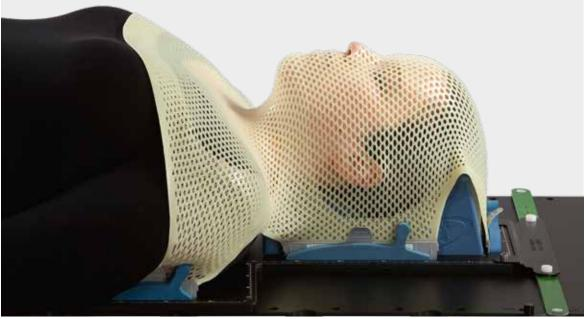
Linthout, N. (2006), Six dimensional analysis with daily stereoscopic x-ray imaging of intrafraction patient motion in head and neck treatments using five points fixation masks, Med. Phys., 33 (2), 504-513

Woo, SY (2003), The evolution of quality assurance for intensity-modulated radiation therapy (IMRT): sequential tomotherapy, Int J Radiat Oncol Biol Phys., 56 (1), 274-86

Li (2013), Migration from a full head mask to open-face mask for immobilization of patients with head and neck cancer, JACMP, 14 (5), 243-54

Ouzidane, M. (2013), Spine stereotactic body radiotherapy - Experience from Cleveland Clinic, Applied Radiation Oncology, 2(2), 12-16





HIGH PRECISION IMMOBILIZATION SYSTEMS

The Patient Immobilization Systems from Orfit are an active component in achieving a high quality radiation therapy. Thermoplastics with superior molding properties that result in a high but comfortable degree of patient immobilization.

Very stable mask preventing chin-drop and shoulder rotation.

Memory effect which allows the user to remold a finished mask as needed. This provides significant flexibility for modification during a patient treatment or simply to save on waste.

Thinner masks resulting in less absorption and increased skin sparing.

Positioning blocks and wedges that effectively support different neck shapes and allow flexion and extension of the head.

Quick release system allows for fast and safe removal of the mask from the patient.

SINGLE LAYER



Art. N° 33776/2MA 2-points chin mask



Art. N° 35763/2MA/NH 3-points head mask



Art. N° 35763/2MA*
3-points head mask
with nose hole




Art. N° 35763/2MA/M
3-points head mask
with nose and mouth hole




Art. N° 35763/2MA/EM*


3-points head mask
with nose, eyes and mouth hole




Art. N° 35779/2MA*
3-points head mask
with nose hole
with neck flap



Art. N° 35779/2MA/M
3-points head mask
with nose and mouth hole
with neck flap



Art. N° 35779/2MA/EM
3-points head mask
with nose, eyes and mouth hole
with neck flap




Art. N° 35760/EFF2MA*
3-points head mask
with nose hole
with extra cranial flaps


HEAD, NECK AND SHOULDERS | HIGH PRECISION

HIGH PRECISION ANTIBACTERIAL MASKS


SINGLE LAYER




Art. N° 35764/2MA/NH 4-points head, neck and shoulders mask



Art. N° 35764/2MA*
4-points head, neck and shoulders mask with nose hole



Art. N° 35764/2MA/M
4-points head, neck and shoulders mask with nose and mouth hole




Art. N° 33700/2MA/NH 5-points head, neck and shoulders mask



5-points head, neck and shoulders mask with nose hole



Art. N° 33700/2MA/M*
5-points head, neck and shoulders mask with nose and mouth hole



Art. N° 33700/2MA/EM*
5-points head, neck and shoulders mask with nose, eyes and mouth hole




Art. N° 33730/4
5-points head, neck and shoulders mask with nose hole
large size

All masks are available in 2 mm thickness with maxi perforation [Art. N $^{\circ}$ with extension /2MA]


* Additional available thickness and perforation type: 1.6 mm micro perforation (Art. N° with extension/16MI)

NANOR® SINGLE LAYER



Art. N° 35763/16MI+N

3-points head mask with nose hole



Art. N° 35764/2MI+N

4-points head, neck and shoulders mask with nose hole

Blending nanoparticles in our thermoplastic material substantially improves the mechanical properties of the immobilization mask.



Art. Nº 33700/2MI+N

5-points head, neck and shoulders mask with nose hole

A thin, yet strong mask

Fits around the patient like a surgical glove

Lower pressure on the patient's face

Adapts to minor patient swelling

www.orfit.com/nanor for more information.

HYBRID

Precision has always been, and will always be, the main driving force in radiation oncology for improving existing treatment techniques and for adopting changes resulting from new techniques.

The search for improvement of the overall precision of cancer treatment has led to the introduction of techniques like SRS, SRT, IGRT, Adaptive RT, real time robotic techniques, etc. It has also led to a better understanding of the importance of an accurate and sustainable patient positioning system.

Very often, standard immobilization devices will not deliver the precision and reproducibility needed for these treatments as they leave too much room for the patients to move. A stereotactic treatment for example requires millimeter precision immobilization.

Orfit has created an innovative and patented range of hybrid thermoplastic immobilization masks that clearly overcome the above-mentioned positioning and immobilization problems.


These reinforced thermoplastic masks offer the ease of use of a regular thermoplastic mask with an unparalleled horizontal stability and fixation force. In combination with the unique Orfit High Precision Head Supports, one is able to really achieve a good immobilization and positioning of the patient.

Even the largest and biggest-shouldered patients will be immobilized properly with these masks thanks to the reinforcement rim around the mask and the chin strap offering excellent control over the position of the patient's head.

The reinforcement rim in the mask is made from Nanor thermoplastic material. This ultra-thin material (1.2 mm thick) improves the stability of the mask dramatically, while maintaining the comfort. The use of nanotechnology allows the production of a material that has a high bending modulus with a limited thickness. Additionally the material has a limited shrinkage.

The range of hybrid precuts consists of a 3-points head precut and a 4-points and 5-points head, neck and shoulders precut.


HYBRID



Art. N° 33740/2MA/12MI+N/NH 3-points hybrid head mask

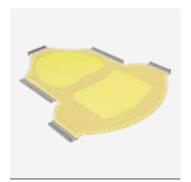


3-points hybrid head mask with nose hole




Art. N° 33737/2MA/12MI+N/NH 4-points hybrid head, neck and shoulders mask


Nanor-reinforced thermoplastic masks are thinner and lighter with excellent stability and patient comfort.




Art. N° 33730/2MA/12MI+N/NH
5-points hybrid
head, neck and shoulders mask




Art. N° 33730/2MA/12MI+N
5-points hybrid
head, neck and shoulders mask
with nose hole



Art. N° 33730/2MA/12MI+N/NH/G17 5-points hybrid head, neck and shoulders mask with trachea hole



Art. N° 33730/2MA/12MI+N/G17
5-points hybrid
head, neck and shoulders mask
with nose and trachea hole



Art. N° 33791/2MA/12MI+N
5-points hybrid
head, neck and shoulders mask
enlarged shoulder area

OPEN FACE HYBRID

The innovative Open Face Hybrid mask leaves eyes, nose and mouth exposed, and is the ideal immobilization solution for brain, head and neck patients who suffer from claustrophobia and for treatments with a long duration, as on the Cyberknife. Like all thermoplastic materials made by Orfit, this high precision mask is easy to mold and it can be shaped very closely to the patient's anatomy.

It provides excellent reproducibility of the patient's position. It warrants increased patient comfort and provides the same high precision immobilization as the standard single layer Efficast head and neck masks.


The Open Face Hybrid mask is reinforced with Nanor, an innovative thermoplastic material, based on high end nanotechnology, that allows to make a mask that is thinner, lighter and yet stable.

The new open face mask is compatible with modern motion management systems, enabling radiation oncology clinicians to keep the target in the path of the radiation beam at all times.

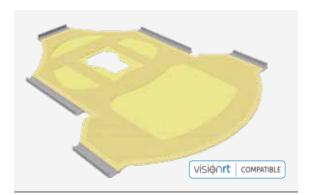
The 3-points Open Face Hybrid Head mask has been evaluated and confirmed by Vision RT as compatible for use with Vision RT products*.

www.visionrt.com





Art. N° 33759/16MI/12MI+N
3-points open face hybrid head mask



Art. N° 33733/16MI/12MI+N
5-points open face hybrid head, neck and shoulders mask

* Vision RT compatible disclaimer available on www.orfit.com/app/uploads/Disclaimer-Vision-RT-website.pdf

HIGH PRECISION BASE PLATES

Orfit's lightweight, professionally designed and precisely engineered hardware ensures outstanding patient immobilization results. The Orfit Base Plate design consists of a sandwich construction, with a foam core and ultra thin carbon fiber layers.

This results in a very low density with the highest possible radiation transmission during treatment. The use of your existing 2-pin lock bar, Orfit Loxon clamps or a similar device ensures that the Orfit High Precision Base Plate is securely mounted to the table top.

Positioning indicators on the base plate help to reduce patient setup time and ensure precise positioning and immobilization during each fraction.

An extensive range of Orfit High Precision Base Plates and Extensions are available and compatible for use with all treatment machines, CT and simulator table tops.

LOW DENSITY



Art. N° 32130/12 High precision small base plate in CFL Head and neck



Art. N° 32130/MR
High precision small base plate
Head and neck
MR compatible



Art. N° 32110/12 High precision base plate in CFL Head, neck and shoulders



Art. N° 32110/MR
High precision base plate
Head, neck and shoulders
MR compatible



Art. N° 32150/12

High precision long base plate in CFL for IMRT/IGRT

Head, neck and shoulders

Treatments in overhang

Also available for Elekta HexaPOD™ evo RT System (Art. N° 32150/HX)

Also available as an extension base plate with pin interface (Art. N° 32150/3)

HIGH PRECISION BASE PLATES

LOW DENSITY



Art. N° 32064

High precision tiltable base plate in CFL
Head and neck

HIGH DENSITY



Art. N° 35754/6N
High precision base plate in HPL
Head and neck
MR compatible



Art. N° 32113

High precision base plate in polycarbonate for Cyberknife

Head and neck



Art. N° 32809
High precision extension in polycarbonate for TRILOGY
Head and neck



High precision base plate in HPL
Head, neck and shoulders
MR compatible



Art. N° 32117

High precision base plate in polycarbonate for Cyberknife

Head, neck and shoulders

HIGH PRECISION HEAD SUPPORTS


An extremely important part of the Orfit High Precision Frameless Mask System is the innovative 3D Head Support with cranial stop.

The shape helps to comfortably cradle the patient's head while the cranial stop allows a correct and reproducible position within the head support. You can now be sure that the patient is in the exact same position within the head support each and every time. The base of the head support indexes precisely into the Orfit High Precision Base Plates.

Several sets with differently shaped and sized supine and prone head supports are available to meet virtually every patient and treatment need.







HIGH PRECISION HEAD SUPPORTS

LOW DENSITY

Art. N° 32704 (set)

Set of low density head supports (all sizes)









Art. N° 35765



Art. N° 35753



Art. N° 35753ZF



Art. N° 35752



Art. N° 35752ZF

REGULAR DENSITY

Art. N° 32702-MD (set)

Set of regular density head supports (all sizes)





Art. N° 35758-MD



Art. N° 35758ZF-MD



Art. N° 35713-MD



Art. N° 35713ZF-MD



Art. N° 35714-MD



Art. N° 35714ZF-MD

HEAD, NECK AND SHOULDERS | HIGH PRECISION

HIGH PRECISION HEAD SUPPORTS

REGULAR DENSITY - EXTRA SOFT

Art. N° 32433 (set)

Set of regular density head supports - Extra soft (all sizes)















Art. N° 32427

Art. N° 32428

Art. N° 32429

Art. N° 32430

Art. N° 32431

Art. N° 32432

REGULAR DENSITY



Art. N° 32399-MD

Regular density head support

With lateral neck flaps for patients

with a curved spine

PRONE







Art. N° 32380

Prone head support adjustable in size

Movable chin cushion

THERMOFIT PERSONALIZED HEAD SUPPORT

Thermofit is an innovative thermoplastic solution for the creation of a personalized head support. Thermofit becomes soft and moldable after heating.

It is placed in an Orfit Head Support before positioning the head of the patient. While Thermofit cools down and becomes rigid, it takes on the exact curvature of the head and neck of the patient.

In a second step a thermoplastic mask is molded over the patient.

In combination with Thermofit it creates an immobilization device that is suitable for high precision treatment.

Thermofit comes in three different sizes.



THERMOFIT PERSONALIZED HEAD SUPPORT

Thermofit has a number of characteristics that make it easy to apply in a radiotherapy department:

Can be used on standard Orfit immobilization devices.

No need for additional equipment.

Extremely comfortable for a patient thanks to the support it gives in the neck area.

Works fast. Heating a Thermofit only takes a few minutes and the hardening time is similar to the hardening time of a thermoplastic mask.

Extremely easy to use.

Excellent dosimetrical properties with a low attenuation percentage.

Thermofit is odorless and has long shelf life.



Art. N° 32390	
Thermofit	
13.5 x 30 cm	



Art. N° 32391
Thermofit
23 x 30 cm



Art. N° 32392
Thermofit
30 x 35 cm



Art. N° 32405/10 (for Thermofit 32390 and 32391)
Art. N° 32406/10 (for Thermofit 32392)
Waterproof bags for Thermofit (package of 10 pieces)

HIGH PRECISION BLOCKS AND WEDGES

Orfit Blocks and Wedges are used in conjunction with our Head Supports to increase high precision positioning. This combination provides you with unmatched flexibility and versatility in being able to quickly and easily achieve the specific patient position you require for treatment.

FEATURES AND BENEFITS

You are able to comfortably position the patient in extreme flexion and extension.

Orfit High Precision 3D Head Supports with cranial stop and Blocks and Wedges are compatible for use with all High Precision Hardware.

All components index to each other for increased stability, reproducibility and precision of the immobilization.



Art. N° 35703

20 mm

Carbon fiber block



Art. Nº 35704

90

Carbon fiber wedge



Art. N° 35706

40 mm

Carbon fiber block



Art. N° 35707

18°

Carbon fiber wedge

HEAD, NECK AND SHOULDERS | HIGH PRECISION

HIGH PRECISION BLOCKS AND WEDGES

LOW DENSITY







Art. N° 3570640 mm



Art. N° 35704 9°



Art. N° 32424 13.5°



Art. N° 35707

Art. N° 32700 (set) Set of low density blocks and wedges - CFL

Art. N°	Description
35703	block 20 mm
35706	block 40 mm
35704	wedge 9°
35707	wedge 18°

Art. N° 32709 (set)
Set of low density blocks and wedges - CFL

Art. N°	Description
35703	block 20 mm
35706	block 40 mm
35704	wedge 9°
32424	wedge 13.5°

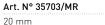
Art. N° 32712 (set)
Set of low density blocks and wedges - CFL

Art. N°	Description
35703	block 20 mm
35706	block 40 mm
35704	wedge 9°
35707	wedge 18°
32424	wedge 13.5°

HIGH PRECISION BLOCKS AND WEDGES

LOW DENSITY







Art. N° 35706/MR 40 mm

MR



Art. N° 35704/MR 9°



Art. N° 32424/MR 13.5°

MR



Art. N° 35707/MR

Art. N° 32700/MR (set) Set of low density blocks and wedges - MR compatible



Art. N° 32709/MR (set) Set of low density blocks and wedges - MR compatible

Art. N°	Description	
35703/MR	block 20 mm	
35706/MR	block 40 mm	
35704/MR	wedge 9°	
32424/MR	wedge 13.5°	

Art. N° 32712/MR (set) Set of low density blocks and wedges - MR compatible



Art. N°	Description
35703/MR	block 20 mm
35706/MR	block 40 mm
35704/MR	wedge 9°
35707/MR	wedge 18°
32424/MR	wedge 13.5°

HEAD, NECK AND SHOULDERS | HIGH PRECISION

HIGH PRECISION BLOCKS AND WEDGES

HIGH DENSITY



Art. N° 35754/1 20 mm



MR

Art. N° 35754/240 mm



Art. N° 35754/3



Art. N° 35754/5

MR



Art. N° 35754/4

Art. N° 35754/8 (set) Set of high density blocks and wedges - rigid PE



Art. N° 35754/9 (set) Set of high density blocks and wedges - rigid PE

Art. N°	Description
35754/1	block 20 mm
35754/2	block 40 mm
35754/3	wedge 9°
35754/5	wedge 13.5°

Art. N° 35754/11 (set) Set of high density blocks and wedges - rigid PE



Art. N°	Description
35754/1	block 20 mm
35754/2	block 40 mm
35754/3	wedge 9°
35754/5	wedge 13.5°
35754/4	wedge 18°

HIGH PRECISION ACCESSORIES

The Orfit Arm Strap allows the patient to hold their arms in a comfortable position by the side of their body. It requires no effort from their side. It is the ideal solution for patients with paralysis, patients that cannot lie still, large patients that cannot position their arms on the table, etc. Increased comfort for the patient results in decreased motion, better image quality and a more accurate treatment result.

The Arm Strap is one-size-fits all thanks to the velcro that allows you to adjust the strap to the patient's anatomy.



Art. N° 32107 Arm strap

Another option for the arms is the Shoulder Positioning System, which allows pulling down the shoulders of the patient.

This is helpful when molding a 5-points head, neck and shoulders mask.



Art. N° 32042 Shoulder positioning system



HIGH PRECISION ACCESSORIES

KNEE AND FEET SUPPORT MR






Art. N° 32317/4 Knee support - indexed on 2-pin bar



Art. N° 32317/5 Feet support - indexed on 2-pin bar



Art. N° 32317/4/1 Knee support - non-indexed



Art. N° 32317/5/1 Feet support - non-indexed



PUSH-PIN IMMOBILIZATION SYSTEMS

At Orfit we are dedicated to provide the best possible solutions for patient positioning and immobilization in radiation oncology.

The most important component of patient immobilization is the thermoplastic mask. The superior properties of Orfit thermoplastic precuts assure an easy, comfortable and precise mask-making process.


Our thermoplastic masks with push-pin type profiles fit seamlessly on existing hardware that you may have in your department.

Superior patient immobilization with Orfit thermoplastic masks




PUSH-PIN ANTIBACTERIAL MASKS


SINGLE LAYER



Art. N° 35773/2MA*/**
3-points head mask
with nose hole




Art. N° 35768/2MA*/**
3-points head mask
with nose hole
with neck flap




Art. N° 35776/2MA*/**
3-points head mask
with nose hole
with neck and extra cranial flaps



Art. N° 35774/2MA
4-points
head, neck and shoulders mask
with nose hole



Art. N° 33770/2MA**
5-points
head, neck and shoulders mask
with nose hole
regular size



Art. N° 35791/2MA*/**
5-points
head, neck and shoulders mask
with nose hole
large size


Masks with Art. N° with extension /2MA are available in 2 mm thickness with maxi perforation

Additional available thicknesses and perforation types:


- * 1.6 mm micro perforation (Art. N° with extension /16MI)
- ** 2.0 mm micro perforation (Art. N° with extension /2MI)

PUSH-PIN ANTIBACTERIAL MASKS

NANOR® SINGLE LAYER




Art. N° 35768/16MI+N
3-points head mask with nose hole
with neck flap



Art. N° 33770/2MI+N
5-points head, neck and shoulders mask with nose hole

PUSH-PIN ANTIBACTERIAL MASKS

HYBRID




Art. N° 33747/2MA/12MI+N/NH
3-points
hybrid head mask



Art. N° 33747/2MA/12MI+N
3-points
hybrid head mask
with nose hole



Art. N° 33739/2MA/12MI+N/NH
5-points
hybrid head, neck and shoulders mask



Art. N° 33739/2MA/12MI+N
5-points
hybrid head, neck and shoulders mask
with nose hole



Art. N° 33755/2MA/12MI+N/NH 5-points hybrid head, neck and shoulders mask

large size



Art. N° 33755/2MA/12MI+N
5-points
hybrid head, neck and shoulders mask
with nose hole
large size

PUSH-PIN ANTIBACTERIAL MASKS

OPEN FACE HYBRID





Art. N° 33780/16MI/12MI+N

3-points open face hybrid head mask



Art. N° 33781/16MI/12MI+N

5-points open face hybrid head, neck and shoulders mask

^{*} Vision RT compatible disclaimer available on www.orfit.com/app/uploads/Disclaimer-Vision-RT-website.pdf

PUSH-PIN ANTIBACTERIAL MASKS

MASKS WITHOUT PROFILES



Art. N° 35773/2MA/NP*/**
3-points head mask
with nose hole



Art. N° 35768/2MA/NP**
3-points head mask
with nose hole
with neck flap



Art. N° 33770/2MA/NP
5-points
head, neck and shoulders mask
with nose hole
regular size



35791/16MI/NP
5-points
head, neck and shoulders mask
with nose hole
large size

Masks with Art. N° with extension /2MA are available in 2 mm thickness with maxi perforation

Additional available thicknesses and perforation types:

- * 1.6 mm micro perforation (Art. N° with extension /16MI)
- ** 2.0 mm micro perforation (Art. N° with extension /2MI)

PUSH-PIN ANTIBACTERIAL MASKS


MASK FOR LUNG TREATMENT



Precision in lung treatment is highly increased by immobilizing the chin and thorax of the patient.

Orfit has designed a hybrid 4-points mask that assures a correct repositioning of the chin, the arms and the chest.

The reinforced part of the mask over the armpit and over the lower ribs prevents rotation of the thorax.



Art. N° 33788/2MI/12MI+N

4-points hybrid lung mask for push-pin hardware

PUSH-PIN BASE PLATE

BASE PLATE



Art. N° 32148

Base plate in CFL for push-pin masks

Head, neck and shoulders



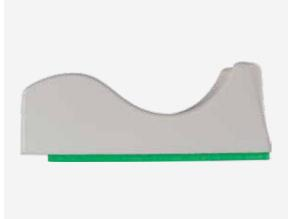
PUSH-PIN HEAD SUPPORTS

An extremely important part of the Orfit High Precision Frameless Mask System is the innovative 3D Head Support with cranial stop.

The shape helps to comfortably cradle the patient's head while the cranial stop allows a correct and reproducible position within the head support. You can now be sure that the patient is in the exact same position within the head support each and every time. The base of the head support indexes precisely into the Push-Pin Base Plates.

Several sets with differently shaped and sized supine and prone head supports are available to meet virtually every patient and treatment need.







PUSH-PIN HEAD SUPPORTS

LOW DENSITY

Art. N° 32409 (set)

Set of 6 low density head supports (all sizes)









Art. N° 32415



Art. N° 32412



Art. N° 32413



Art. N° 32410



Art. N° 32411

REGULAR DENSITY

Art. N° 32708-MD (set)

Set of 6 regular density head supports (all sizes)





Art. N° 32423-MD



Art. N° 32423ZF-MD



Art. N° 32421-MD



Art. N° 32421ZF-MD



Art. N° 32422-MD



Art. N° 32422ZF-MD

PUSH-PIN HEAD SUPPORTS

REGULAR DENSITY - EXTRA SOFT MR



Art. N° 32450 (set)

Set of 6 regular density head supports - Extra soft (all sizes)













Art. N° 32444

Art. N° 32445

Art. N° 32446

Art. N° 32447

Art. N° 32448

Art. N° 32449

REGULAR DENSITY




Art. N° 32426-MD

Regular density head support

With lateral neck flaps for patients with a curved spine

PRONE



Art. N° 32379

Prone head support rectangular interface

Movable forehead cushion

PUSH-PIN ACCESSORIES

ADAPTERS FOR HP HEAD SUPPORTS AND BLOCKS AND WEDGES







Regular density adapter

PROFILES IN CARBON FIBER



Art. N° 35675 Large



Art. N° 35674 Small



Art. N° 35664/20
Push-pin
(set of 20 pieces)



Art. N° 35664/1/20
Push-pins nut
(set of 20 pieces)



Art. N° 35664/2/20
Push-pins pin
(set of 20 pieces)

PEDIATRIC IMMOBILIZATION SYSTEMS

Orfit offers a full range of products dedicated to pediatric patients. It contains base plates, head supports and thermoplastic masks. The products are suitable for patients from 0 to 12 years old.

All the products adhere to the same standards as the immobilization devices for adults.




HIGH PRECISION PEDIATRIC ANTIBACTERIAL MASKS

SINGLE LAYER



Art. N° 33710/2MA
3-points head mask
with nose hole
small size




Art. N° 33688/2MA
3-points head mask
with nose hole
medium size



Art. N° 33705/2MA
5-points head, neck and shoulders mask with nose hole
small size



Art. N° 33702/2MA
5-points head, neck and shoulders mask
with narrow shoulder profiles
small size




Art. N° 33794/2MA
5-points head, neck and shoulders mask
with nose hole
medium size

HEAD, NECK AND SHOULDERS | PEDIATRIC


HIGH PRECISION PEDIATRIC ANTIBACTERIAL MASKS

HYBRID




Art. N° 33748/2MA/12MI+N/NH 3-points hybrid head mask

small size




3-points hybrid head mask medium size




Art. N° 33750/2MA/12MI+N/NH
5-points hybrid
head, neck and shoulders mask
small size


OPEN FACE HYBRID



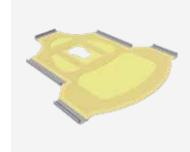
Art. N° 33782/16MI/12MI+N
3-points open face hybrid head mask
small size



Art. N° 33783/16MI/12MI+N
3-points open face hybrid head mask
medium size




Art. N° 33785/16MI/12MI+N
5-points open face hybrid
head, neck and shoulders mask
small size




Art. N° 33787/16MI/12MI+N
5-points open face hybrid
head, neck and shoulders mask
medium size

PUSH-PIN PEDIATRIC ANTIBACTERIAL MASKS

SINGLE LAYER



Art. N° 33690/2MA 3-points head mask with nose hole small size




Art. N° 33691/2MA
5-points head, neck and shoulders mask
with nose hole
small size

HYBRID




Art. N° 33766/2MA/12MI+N/NH 3-points hybrid head mask small size




Art. N° 33777/2MA/12MI+N/NH
5-points hybrid
head, neck and shoulders mask
small size

OPEN FACE HYBRID



Art. N° 33784/16MI/12MI+N
3-points open face hybrid head mask
small size



Art. N° 33786/16MI/12MI+N
5-points open face hybrid
head, neck and shoulders mask
small size

HIGH PRECISION PEDIATRIC BASE PLATES

Orfit's lightweight and precisely engineered Pediatric Hardware ensures outstanding immobilization results. The Orfit Pediatric Base Plate design consists of a sandwich construction, with a foam core and ultra thin carbon fiber layer. This results in a very low density with the highest possible radiation transmission during treatment.

The use of your existing 2-pin lock bar, Orfit Loxon clamps or a similar device ensures that the Orfit Pediatric High Precision Base Plate is securely mounted to the table top. Positioning indicators on the base plate help to reduce patient setup time and ensure precise positioning and immobilization during each fraction.

LOW DENSITY




Art. N° 32111

High precision pediatric base plate in CFL

Head. neck and shoulders



High precision pediatric long base plate in CFL for IMRT/IGRT
Head, neck and shoulders



HEAD, NECK AND SHOULDERS | PEDIATRIC

HIGH PRECISION PEDIATRIC HEAD SUPPORTS

An extremely important part of the Orfit High Precision Frameless Mask System is the innovative 3D Head Support with cranial stop.

The shape helps to comfortably cradle the patient's head while the cranial stop allows a correct and reproducible position within the head support. You can now be sure that the patient is in the exact same position within the head support each and every time. The base of the head support indexes precisely into the Orfit High Precision Base Plates.

Several sets with differently shaped and sized supine and prone head supports are available to meet virtually every patient and treatment need.






HIGH PRECISION PEDIATRIC HEAD SUPPORTS

LOW DENSITY



Art. N° 35753

Pediatric head support with lateral neck flaps Age 6 to 12



Art. N° 35753ZF

Pediatric head support without lateral neck flaps Age 6 to 12



Art. N° 35753-80


Pediatric head support with lateral neck flaps Extra-small size Age 0 to 5

REGULAR DENSITY



Art. N° 35713-MD

Pediatric head support with lateral neck flaps Age 6 to 12



Art. N° 35713ZF-MD

Pediatric head support without lateral neck flaps Age 6 to 12

PRONE



Art. N° 32393

Prone head support adjustable in size

Movable forehead cushion



Art. N° 32380

Prone head support adjustable in size
Movable chin cushion

UON® AND DUON®

U/S-shaped frame

UON and DUON head and neck masks and DUON head, neck and shoulders masks combine the unique features of U-Plast thermoplastic material with a strong U-and S-Shaped frame with an improved bending stiffness. This results in a more sturdy mask.

T-shaped pins

T-shaped pins in DUON masks are easy to attach to and release from a base plate. The T-shaped pins are available as a separate item and can easily be replaced when necessary.

Antibacterial, non-stick coating

Each mask is treated with a water-based non-stick coating with antibacterial properties. The coating prevents sticking of the mask to skin, hair and hardware and its antibacterial properties prevent cross-contamination in a hospital environment.


Thermoplastic properties

UON and DUON masks offer a high and reliable quality with controlled low shrinkage. This results in high accuracy, ease of use and increased patient throughput.




UON® ANTIBACTERIAL MASKS

HEAD AND NECK



Art. N° 60110 2.4 mm hybrid perforation



Art. N° 60112
2.4 mm
micro plus perforation




Art. N° 60117

2.4 mm

micro plus perforation

with neck flap




Art. N° 60114 2.4 mm maxi perforation



Art. N° 60095
3.2 mm
maxi perforation



Art. N° 60097
3.2 mm
maxi perforation
with neck flap



Art. N° 60098

U-plast 2.4 mm maxi perforation + Nanor 1.2 mm micro plus perforation
open face hybrid mask

^{*} Vision RT compatible disclaimer available on www.orfit.com/app/uploads/Disclaimer-Vision-RT-website.pdf

DUON® ANTIBACTERIAL MASKS

HEAD AND NECK



Art. N° 60120 2.4 mm hybrid perforation



Art. N° 60119
2.4 mm
micro plus perforation



Art. N° 60122
2.4 mm
micro plus perforation
with neck flap



Art. N° 60124
2.4 mm
maxi perforation



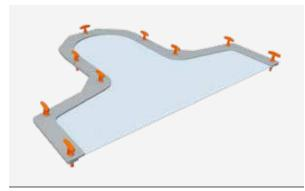
Art. N° 60121
3.2 mm
maxi perforation



Art. N° 60123
3.2 mm
maxi perforation
with neck flap

DUON® ANTIBACTERIAL MASKS

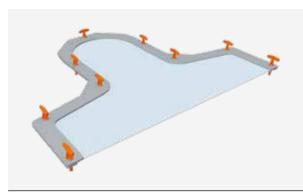
HEAD, NECK AND SHOULDERS



Art. N° 60001

2.4 mm

micro plus perforation



Art. N° 60002

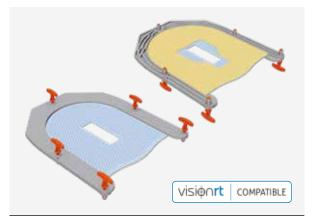
3.2 mm

maxi perforation



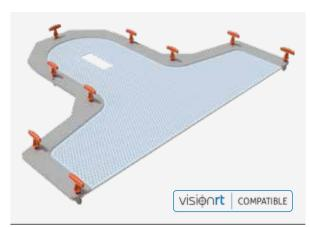
DUON® ANTIBACTERIAL MASKS

OPEN FACE HYBRID



Art. N° 60125

U-plast 2.4 mm maxi perforation + Nanor 1.2 mm micro plus perforation



Art. N° 60009

U-Plast 2.4 mm maxi perforation + Nanor 1.2 mm micro plus perforation



* Vision RT compatible disclaimer available on www.orfit.com/app/uploads/Disclaimer-Vision-RT-website.pdf

UON® AND DUON® BASE PLATES

DUON-HP BASE PLATE



Art. Nº INT-3

Integra head, neck and shoulders board in CFL HP and DUON masks



Art. N° 32095

Base plate for head and neck in CFL DUON masks

UON BASE PLATE



Art. N° 32097

Base plate for head and neck - Acrylic UON masks

UON® AND DUON® HEAD SUPPORT ADAPTER PLATES

Head supports with cranial stop

An extremely important part of the UON and DUON Mask System is the innovative 3D shaped Head Support with cranial stop.

The shape helps to comfortably cradle the patient's head while the cranial stop allows correct and reproducible positioning within the head support. You can now be sure that the patient is in the exact same position within the head support each and every time.

The base of the head support indexes precisely into the UON and DUON Base Plate.

UON and DUON head supports for use with your base plate

Now you can quickly and easily use High Precision Head Supports with your existing U-Shaped or S-Shaped base plate.

Orfit Head Support Adapter Plates 32046 for U-Shaped base plates and 32047 and 32047-CFL for S-Shaped base plates enable you to quickly convert your base plate so it is compatible for use with all Orfit Head Supports.





Art. N° 32046
For use with U-shaped base plates
Acrylic



Art. N° 32047

For use with S-shaped base plates

Acrylic



Art. N° 32047-CFL
For use with S-shaped base plates
CFI